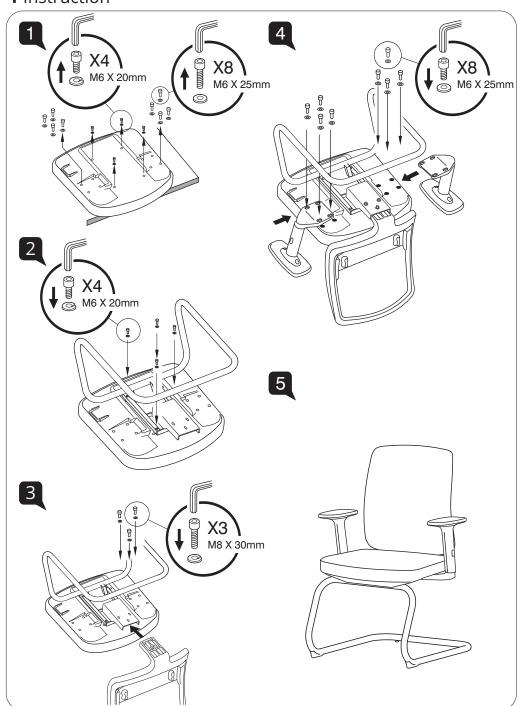
#### Assembly Instruction



### User Instructions

position.

A

B

C

D

# WORK

Models

1241 NA A78 B 1251 NA A78 B

# to adequately support elbows to take strain off shoulders

**Armrest Height** 

Armpad Angle

Grasp armpads and rotate them inwards or outwards to adjust elbow support to suite specific tasks. An inward position works during keyboard use, while an outward position is recommended during mousing.

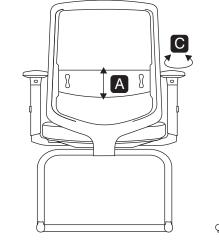
Lumbar Height Adjustment (For 1251 Model)

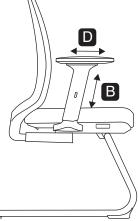
Slide the lumbar support up or down for desired lumbar

Press the button and raise or lower the armrest. Adjust height

#### **Armrest Depth**

Grasp armpads and push them forwards and backwards to suite your arm support.





MERRYFAIR